Finance / Performance Committee

Tabled Documents

28 September 2017

Item 7:Chairs ReportItem 9:QV Monthly report

Chairs report, September 2017 Finance & Performance Committee

Welcome to the Finance Committee meeting for September 2017.

Today's agenda is relatively short as a significant amount of the Council's Finance Team time has been dedicated to finalising the Annual Report and working with Audit NZ on this.

We are in the very early stages of our new financial year, so trends in the financial report are difficult to read until we have our first quarter figures recorded.

I look forward to your input into today's meeting.

Nigel Belsham Finance & Performance Committee Chair

TABLED DOCUMENT

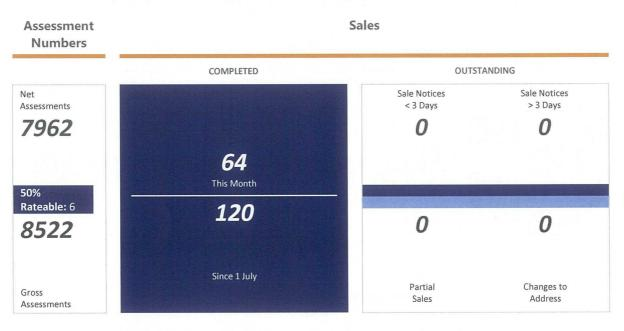
Tabled at Finance Performance 1km7. on 28 September 2017



August 2017 Rangitikei District

QV Quotable Quote

So it Turns out that being an adult is mostly just googling how to do stuff! - Anon



Building Consents

Subdivisions



TABLED DOCUMENT

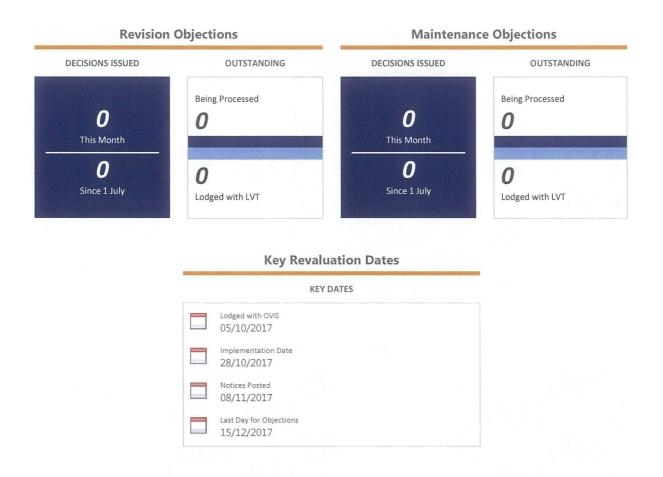
on 28 Jeptimber 2017

Tabled at Fronce Reformance 1/2mg.



Qv Trivia

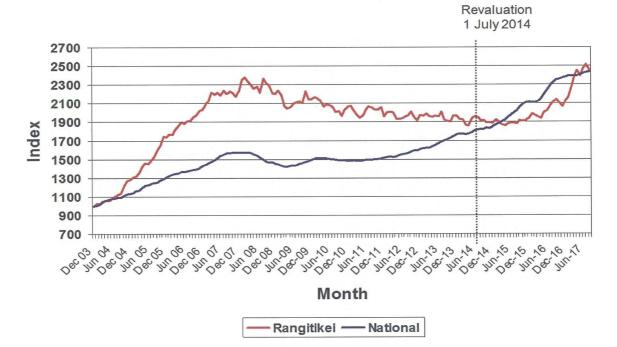
Movie trailers were originally shown after the movie, which is why they were called "trailers".





		12 month change	Average value
1	Whangarei	15.70%	\$497,489
	Auckland Region	2.80%	\$1,041,957
	Tauranga	9.60%	\$694,361
	Hamilton	5.00%	\$544,469
5 1	Rotorua	17.10%	\$407,318
6 1	New Plymouth	8.30%	\$426,255
7 1	Napier	18.80%	\$459,393
8 1	Hastings	18.40%	\$425,780
9	Palmerston North	11.50%	\$362,557
10	Wellington Region	12.90%	\$605,435
11	Nelson	13.60%	\$538,136
12	Christchurch	0.10%	\$493,069
13	Queenstown Lakes District	18.00%	\$1,098,037
14	Dunedin	12.60%	\$375,814
15	Invercargill	5.30%	\$240,725
1	New Zealand	4.80%	\$641,648

Rangitikei Residential Property Values





A new look for monthly reports

We really hope you're enjoying the revamped monthly report. It contains all the same information, but the way it's presented has been updated to tie in with the Monarch Dashboard. There will be more improvements to the monthly report as the Monarch project progresses but for the next 6-12 months the monthly report will look much the same as this and will be sent as a PDF attachment from your regional QV manager.

Do you have questions or feedback about what data or news you would like included in future monthly reports? Then please send an email with your feedback to me.

Simon Willocks